Cam switch in enclosure with lamp SK20 OB12L



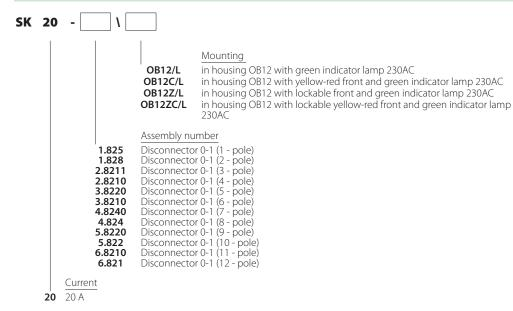
OB12Z/L



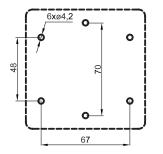


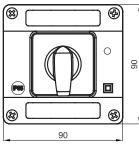


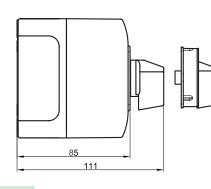
Ordering code

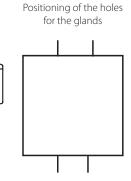


Dimensions









Number of segments in the switch

Gland type

M20×1,5

Rated insulation voltage U	690 V
Rated withstand impulse voltage U _{imp}	6 kV
Rated continuous current I _u =I _{th}	25 A
Rated operational current I _a for AC-21A, AC-22A	20 A (230/400/500/690 V)
Rated operational power P _e for AC-23A	3.5 kW (230 V) 6 kW (400 V) 7.5 kW (500 V) 10 kW (690 V)
Rated operational power P _e for AC-3	2.5 kW (230 V) 4 kW (400 V) 5 kW (500 V) 7.5 kW (690 V)
Rated operational current I _e for DC-21A	20 A (24 V) 10 A (110 V) 8 A (220 V)
Short-time short-circuit withstand current I _{cw} (1s)	0.25 kA
Rated short-circuit making current I _{cm}	0.34 kA
Rated conventional short-circuit current	10 kA
Rated current fuse link gG	20 A
Wire gauge	14 mm ²
Tightening torque, terminals	0.5 Nm
Panel mounting	31/□36
Mechanical endurance	3.0 mln (transposition cycles)
Ambient temperature	-40 +70°C (work) -40 +70°C (storage)
Protection level: PN-EN 60529 to the panel	IP65
Protection level of OB enclosure	IP65
Vibration test (acc. to IEC 60068-2-6)	213, 2100 Hz (frequency) ± 1 mm (acceleration amplitude) ±0.7 g (acceleration amplitude)
Shock test (acc. to IEC 60068-2-27)	15 g (peak acceleration) 11 ms (impulse duration)
Damp heat cyclic test (acc. to IEC 60068-2-30)	55°C (ambient temperature) 95% (relative humidity)
Salt mist cyclic test (acc. to IEC 60068-2-52)	severity 1